
# **RETAIL SPACES AT HILL CENTER SYLVAN HEIGHTS**

## 4,393 SF + 1,007 SF | CAN BE COMBINED



#### for more information, contact

GREG COLEMANTREANOR GRANBERY615.250.6370615.347.1310gcoleman@southeastventure.comtgranbery@southeastventure.com

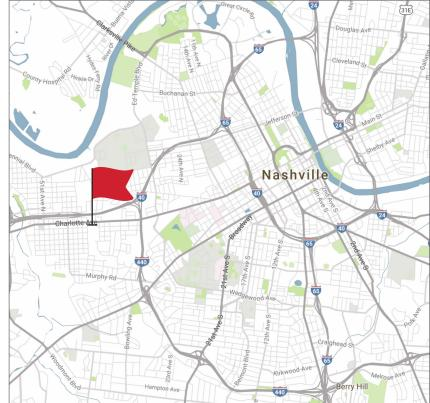


ADDRESS	4017 & 4021 Charolette Avenue, Nashville, TN 37206
AVAILABLE	4,393 SF Retail/Restaurant with Patio
	1,007 SF Retail/Restauran
RATE	\$35 NNN
DATE AVAILABLE	Immediately

- Dedicated retail parking
- Access from Charlotte Ave and Sylvan Heights Way
- Located .5 miles from I-40, and 1.5 miles from the I-40/I-440 concurrency
- Traffic Counts for Charlotte Ave 25,461 CPD (2023)



#### LOCATION



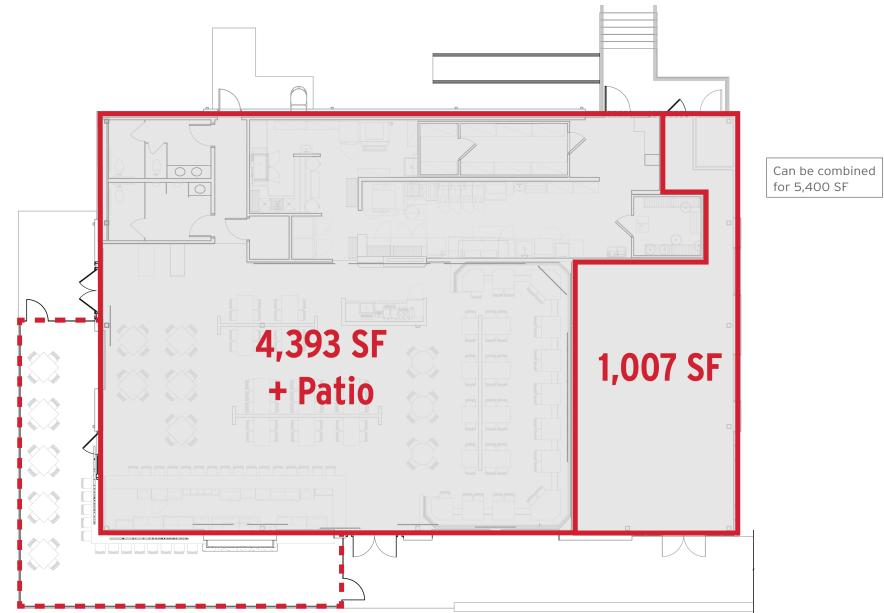
DEMOGRAPHICS	1 MILE	3 MILE	5 MILE
POPULATION	15,876	119,230	231,698
HOUSEHOLDS	7,076	52,601	101,946
AVG. HOUSEHOLD INCOME	\$101,181	\$99,560	\$102,674

### for more information, contact

TREANOR GRANBERY	GREG COLEMAN
615.347.1310	615.250.6370
tgranbery@southeastventure.com	gcoleman@southeastventure.com



**FLOOR PLAN** 



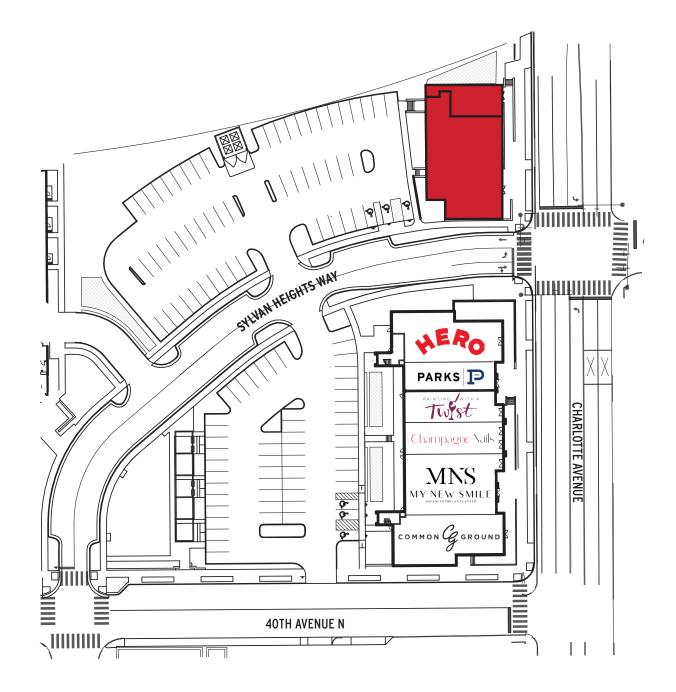
## for more information, contact

**GREG COLEMAN TREANOR GRANBERY** 615.250.6370 615.347.1310 gcoleman@southeastventure.com



tgranbery@southeastventure.com

**SITE PLAN** 



#### for more information, contact

SOUTHEAST VENTURE 615.833.8716 / southeastventure.com

**TREANOR GRANBERY** 615.347.1310

**GREG COLEMAN** 

615.250.6370

gcoleman@southeastventure.com tgranbery@southeastventure.com